SuperESD - SITNC3Dxx1U

1. Description

The SITNC3Dxx1U is a Transient Voltage Suppressor that designed to protect components which are connected to data and transmission lines against electrostatic discharge (ESD), electrical fast Transients (EFT), and lightning. All pins are rated to withstand 30kV ESD pulses using the IEC61000-4-2 air discharge method.

2. Features

- IEC 61000-4-2 Level 4 ESD Protection
 - ±30kV Contact Discharge
 - ±30kV Air Discharge
- 450W Peak pulse Power (8/20us)
- RoHS compliance

- Unidirectional configuration
- Low clamping voltage
- Working voltage: 3.3V/5V/7V/12V/15V/18V/24V/36V

3. Applications

- Interfaces
 - USB 2.0/1.1
 - GPIO
 - Ethernet 10/100/1000 Mbps
 - Audio
 - Pushbuttons

End Equipment

- Industrial and Serve Robots
- Laptops and Desktops
- TV and Monitors
- Wearables
- Handheld-wireless Systems

4. Ordering Information

Part Number Package		ge Mat	erial	Packing	Quantity per reel		Flammability Rating	Reel Size
SITNC3Dxx1	U SOD3	23 Halogo	en free	Tape & Reel	3,000 PCS		UL 94V-0	7 inches
Marking for the SITNC3Dxx1U series								
V _{RWM}	3.3V	5V	7V	12V	15V	18V	24V	36V
Marking	03W	05W	07W	12W	15W	18W	24W	36W

Table-1 Ordering information



Pin	Name	Description	Outline	Circuit Diagram
1	Ю	Connect to IO	1 Marting 2	10
2	GND	Connect to GND	Marking	

Table-2 Pin configuration

6. Specification

6.1. Absolute Maximum rating

Over operating free-air temperature range (unless otherwise noted)

Parameters	Symbol	Min.	Max.	Unit
Peak pulse power (tp=8/20us)@25°C	P_{pk}	-	450	W
Peak pulse current (tp=8/20us)@25°C	I _{PP}		Refer to Table-5	А
ESD (IEC61000-4-2 air discharge) @25°C	V_{ESD}	-	±30	kV
ESD (IEC61000-4-2 contact discharge) @25°C	V _{ESD}	-	±30	kV
Junction temperature	TJ	-	150	°C
Operating temperature	T _{OP}	-40	125	°C
Storage temperature	T _{STG}	-55	150	°C
Lead temperature	TL	-	260	°C

Table-3 Absolute Maximum rating



6.2. Electrical Characteristics

Symbol	Description				
V_{RWM}	Rated reverse stand-off voltage				
V_{BR}	Minimum breakdown voltage @I⊤= 1mA				
V _{CL}	Clamping voltage				
I _{PP}	Maximum peak pulse current				
I _R	Reverse leakage current @V _{RWM}				
Со	Typical line capacitance (V _{IO} =0V, V _{P-P} = 30mV, f = 1MHz)				

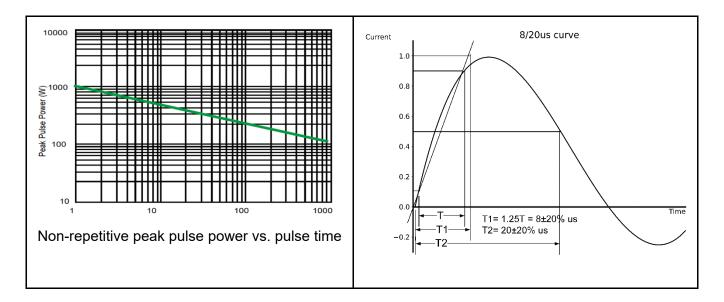
Table-4 Parameters Description

At TA = 25°C unless otherwise noted

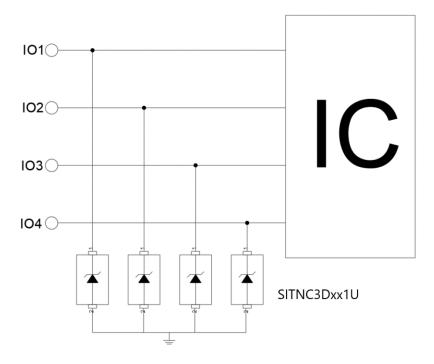
Part Number	V _{RWM} (Max.)	V _{BR} (Min.)	V _{CL} @I=1A (Typ.)	I _{PP} (Max.)	V _{CL} @I=I _{PP} (Typ.)	I _R (Max.)	C _O (Typ.)
1 art Number	(V)	(V)	(V)	(A)	(V)	(uA)	(pF)
SITNC3D3V1U	3.3	4.5	8.0	30	13.0	1.0	200
SITNC3D5V1U	5.0	6.5	9.0	30	13.0	1.0	200
SITNC3D7V1U	7.0	7.5	9.0	25	13.0	1.0	200
SITNC3D12V1U	12.0	13.3	16.0	15	20.0	1.0	100
SITNC3D15V1U	15.0	16.5	20.0	12	28.0	1.0	80
SITNC3D18V1U	18.0	19.5	22.0	10	30.0	1.0	65
SITNC3D24V1U	24.0	26.0	34.0	8	45.0	1.0	50
SITNC3D36V1U	36.0	38.0	50.0	6	65.0	1.0	40

Table-5 Electrical Characteristics for All Series

7. Typical Characteristic

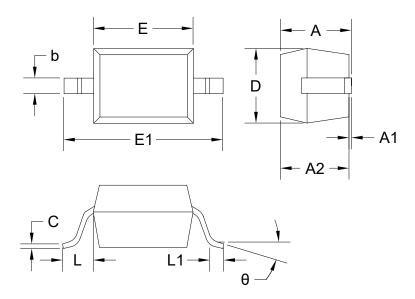


8. Typical Application



Pic-3 Typical Internet 1G Interface Application





Symbol	Dimensions i	in Millimeters	Dimensions in Inches		
	Min.	Max.	Min.	Max.	
Α		1.000		0.039	
A1	0.000	0.100	0.000	0.004	
A2	0.800	0.900	0.031	0.035	
b	0.250	0.350	0.010	0.014	
С	0.080	0.150	0.003	0.006	
D	1.200	1.400	0.047	0.055	
Е	1.600	1.800	0.063	0.071	
E1	2.550	2.750	0.100	0.108	
L	0.475	5REF	0.019REF		
L1	0.250	0.400	0.010	0.016	
θ	0°	8°	0°	8°	

DISCLAIMER

SIT PROVIDES TECHNICAL AND RELIABILITY DATA (INCLUDING DATASHEETS), DESIGN RESOURCES (INCLUDING REFERENCE DESIGNS), APPLICATION OR OTHER DESIGN ADVICE, SAFETY INFORMATION, AND OTHER RESOURCES "AS IS" AND WITH ALL FAULTS, AND DISCLAIMS ALL WARRANTIES, EXPRESS AND IMPLIED, INCLUDING WITHOUT LIMITATION ANY IMPLIED WARRANTIES OF MERCHANTABILITY, FITNESS FOR A PARTICULAR PURPOSE OR NON-INFRINGEMENT OF THIRD PARTY INTELLECTUAL PROPERTY RIGHTS.

These resources are intended for skilled developers designing with SIT products. You are solely responsible for

- (1) selecting the appropriate SIT products for your application;
- (2) designing, validating and testing your application;
- (3) ensuring your application meets applicable standards, and any other safety, security, or other requirements.

These resources are subject to change without notice. SIT grants you permission to use these resources only for development of an application that uses the SIT products described in the resource. Other reproduction and display of these resources are prohibited. No license is granted to any other SIT intellectual property right or to any third party intellectual property right. SIT disclaims responsibility for, and you will fully indemnify SIT and its representatives against, any claims, damages, costs, losses, and liabilities arising out of your use of these resources. SIT's products are provided subject to SIT's Terms of Sale or other applicable terms available either on www.sitcores.com or provided in conjunction with such SIT products. SIT's provision of these resources does not expand or otherwise alter SIT's applicable warranties or warranty disclaimers for SIT products.